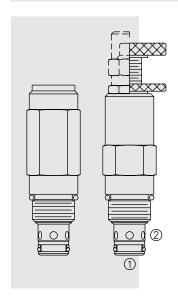
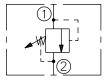
# RV10-20 Relief, Direct-Acting Poppet

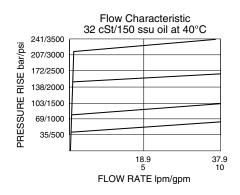


## **SYMBOLS**

#### **USASI/ISO:**



### PERFORMANCE (Cartridge Only)



#### DESCRIPTION

A screw-in, cartridge-style, direct-acting, poppet-type, hydraulic relief valve intended for use as a pressure limiting device for common hydraulic circuit protection.

#### OPERATION

The **RV10-20** blocks flow from ① to ② until sufficient pressure is present at ① to force the poppet from its seat.

The cartridge offers fast response to load changes in typical hydraulic circuits requiring low internal leakage.

NOTE: The RV10-20 may be used in cross-over relief applications (back pressure on ②) with the use of the "C" double back-up ring seal option. See Ordering Table.

#### **FEATURES**

- · Adjustments cannot be backed out of the valve.
- Adjustment options A, B, and C: positive stops prevent springs from going solid.
- Hardened poppet and cage for long life.
- Optional spring ranges to 228 bar (3300 psi).
- · Rapid response to pressure surges.
- · Industry common cavity.

#### **RATINGS**

Operating Pressure: 228 bar (3300 psi)

**Flow:** The Performance Chart illustrates flow handling capacity at maximum setting for each spring range option. Pressure rise will vary with spring (range) and with setting within range due to flow forces. Consult factory for specific flow characteristic values.

Internal Leakage: 0.25 cc/minute (5 drops/minute) max. to 80% of nominal setting Crack (Set) Pressure Defined: bar (psi) evident at 0.95 lpm (0.25 gpm) attained Reseat Pressure: Nominal 85% of crack pressure

**Standard Spring Ranges:** Due to manufacturing tolerances, it may be possible to adjust the valve either lower or higher than the nominal ratings shown below.

Spring Model Code	Nominal Factory Rating	Maximum Solid Adjustment
6	3.45 - 41.38 bar (50 - 600 psi)	55.17 bar (800 psi)
12	10.34 - 82.76 bar (150 - 1200 psi)	110.34 bar (1600 psi)
23	17.24 - 158.62 bar (250 - 2300 psi)	200 bar (2900 psi)
33	17.24 – 227.59 bar (250 – 3300 psi)	255.17 bar (3700 psi)

Temperature: -40 to 120°C Filtration: See page 9.010.1

Fluids: Mineral-based or synthetics with lubricating properties at viscosities of

7.4 to 420 cSt (50 to 2000 ssu)

Installation: No restrictions; See page 9.020.1

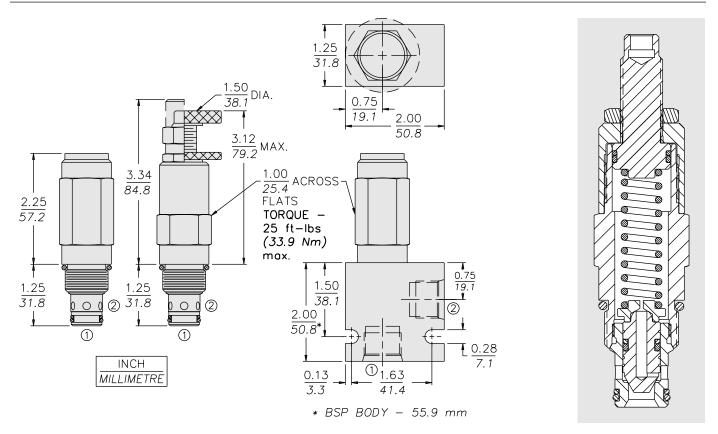
Cavity: VC10-2; See page 9.110.1
Cavity Tool: CT10-2XX; See page 8.600.1
Seal Kit: SK10-2X-B; See page 8.650.1
SK10-2X-M (for cross-over relief application)

6.020.1



# **RV10-20**

#### **DIMENSIONS**

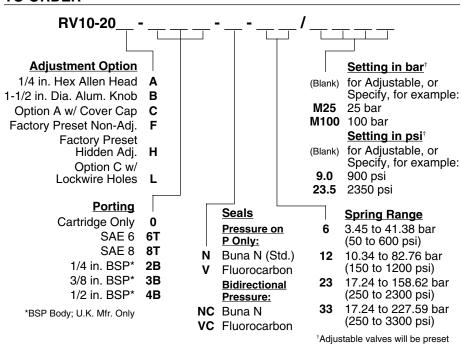


#### **MATERIALS**

Cartridge: Weight: 0.23 kg. (0.50 lbs.); Steel with hardened work surfaces. Zinc-plated exposed surfaces. Buna N O-rings and polyester elastomer back-up standard; Anodized aluminum knobs.

Standard Ported Body: Weight: 0.16 kg. (0.35 lbs.); Anodized high-strength 6061 T6 aluminum alloy, rated to 240 bar (3500 psi); see page 8.010.1. Ductile iron and steel bodies available; consult factory.

#### **TO ORDER**



to approx. 50% of spring max.